
IPS900/1050

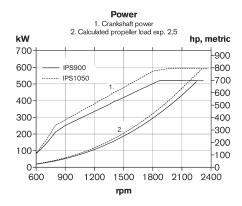
Emission compliance: IMO Tier III and US EPA Tier 3

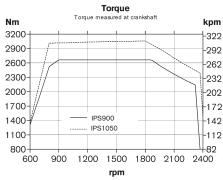


General Data

System designation	IPS900	IPS1050
Engine displacement, I (in ³)	12.8 (780)	12.8 (780)
Configuration	in-line 6	in-line 6
Crankshaft power, kW (hp) @ rated speed	515 (701) @ 2250 rpm	588 (800) @ 2300 rpm
Propshaft power, kW (hp) @ rated speed	485 (660) @ 2250 rpm	564 (767) @ 2300 rpm
Aspiration	Dual stage turbo with twin charge air coolers	Dual stage turbo with twin charge air coolers
Rating	R3*	R4*
Package dry weight, approx. kg (lb)	2300 (5060)	2300 (5060)
Propeller series	Q1-Q7, QS5, QE1-4	Q1-Q7, QS5, QE1-4
Voltage	24V	
Emission compliance	IMO Tier III, US EPA Tier 3	IMO Tier III, US EPA Tier 3
Application	Twin/multiple engine installation in planing and semi planing hulls	Twin/multiple engine installation in planing and semi planing hulls
Speed range	21 to 39 knots	26 to 40 knots

Technical data according to ISO 8665. With fuel having an LHV of 42700 kJ/kg and density of 840 g/liter at $15\,^{\circ}$ C (60 $^{\circ}$ F). Merchant fuel may differ from this specification which will influence engine power output and fuel consumption. *Ratings R3 & R4, see explanation in Volvo Penta's Product Guide.







IPS900/1050

Technical description:

Engine and block

- Cylinder block made of cast iron
- · One-piece cast-iron cylinder head
- · Ladder frame fitted to engine block
- Replaceable wet cylinder liners and valve seats/guides
- Drop forged crankshaft with induction hardened bearing surfaces and fillets with seven main bearings
- Four-valve-per-cylinder layout with overhead camshaft and center position of unit injectors
- Each cylinder features cross-flow inlet and exhaust ducts
- Gallery oil-cooled cast aluminum alloy pistons with three piston rings
- Rear-end transmission

Engine mounting

· Flexible engine mounting

Lubrication system

- Integrated oil cooler in cylinder block
- Rear positioned twin full flow oil filter of spin-on type and by-pass filter

Fuel system

- · Electronic high pressure unit injectors
- · Gear-driven fuel pump and injection timing
- Electronically controlled central processing system (EMS – Engine Management System)
- Single fine fuel filter of spin-on type

Air inlet and exhaust system

- Twin entry turbo technology with freshwatercooled charge air cooler
- · Air filter with replaceable inserts
- Wet exhaust elbow/riser (option)

Cooling system

- · Seawater-cooled plate heat exchanger
- Coolant system prepared for hot water outlet
- Easily accessible seawater pump in rear end of flywheel housing

Electrical system

 24V/110A plus an optional extra 24V/110A alternator

Electronic Vessel Control (EVC)

 Fully integrates the engines, electronics and the unique set of EVC features, such as Joystick Docking, Dynamic Positioning System and more

Pod transmission

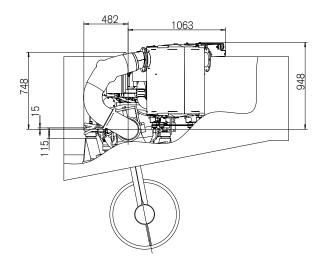
- Forward-facing, twin counter-rotating propellers
- Electronic steering, enabling features such as joystick maneuvering
- · Integrated exhaust system
- Hydraulic gear shift system with low speed mode as standard
- Water in oil sensor
- · Oil change from inside the boat
- Nickel Aluminum Bronze and stainless steel in all main under water components
- · Complete range of propellers available
- · Several optional jackshaft lengths

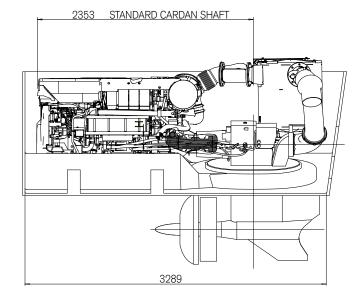
Exhaust aftertreatment system

- SCR (Selective Catalytic Reduction)
- Aqueous UREA solution 32% or 40%
- Complete system developed, certified, and serviced by one company
- · Fully integrated capabilities
- Prop-to-helm system (IPS)
- SCR unit reduces noice by up to 35 dBA
- Wide range of installation options available

Dimensions

Not for installation, mm





For further information, please contact your local Volvo Penta dealer or visit www.volvopenta.com.

